ORIGINAL RESEARCH ARTICLE



The Assessment of Patient-Reported Outcomes for the Authorisation of Medicines in Europe: A Review of European Public Assessment Reports from 2017 to 2022

Michela Meregaglia 10 · Francesco Malandrini · Stefania Angelini · Oriana Ciani 10

Accepted: 21 August 2023 © The Author(s) 2023

Abstract

Objectives Health regulators have progressively increased their attention and focus on patient-reported outcomes (PROs), driven by the diffusion of a patient-centred approach to the drug development process. This study investigates the consideration of PROs and their measures (PROMs) in the authorisation of medicines in Europe.

Methods All medicines for human use authorised or refused by the European Medicines Agency (EMA) in the period 2017–2022 were identified, and corresponding European Public Assessment Reports (EPARs) were downloaded for review. Medicine and PROs/PROM characteristics were systematically recorded. A multivariate logistic regression was performed to identify variables associated with the use of patient-reported evidence in EPARs.

Results Overall, 497 EPARs of authorised medicines and 19 EPARs of refused medicines were analysed; of these, 240 (48.3%) and 10 (52.6%), respectively, reported any use of PROs/PROMs (p = 0.710). For authorised medicines, the likelihood of using PROs/PROMs was negatively affected by generic (OR = 0.01, p < 0.001) and biosimilar status (OR = 0.46, p = 0.013) and positively affected by orphan status (OR = 1.41, p = 0.177). The use of PROMs (50.6% in 2017 vs 47.9% in 2022) did not show a clear pattern over the 6-year period considered (p = 0.758) and was particularly uncommon in some therapeutic areas (e.g., 15.2% in infectious diseases). A total of 816 dyads of PROs/PROMs were identified. On average each EPAR considered 1.6 (range: 0–14) instruments. Patient-reported outcomes were typically secondary (53.3%) and exploratory endpoints (18.8%); in one-third of cases (32.5%), they assessed generic quality of life. Among the PROMs, 227 (27.8%) targeted general population; EQ-5D (11.0%), SF-36/SF-12 (5.9%) and EORTC QLQ-C30 (5.6%) were the instruments most frequently used.

Conclusions This study suggests PROs/PROMs are considered in less than half of total medicine assessments and even more rarely in some disease areas. The adoption of PROs is key in EMA strategy to 2025 and would be facilitated by consensus development on their measures and optimisation of data collection.

1 Introduction

Health authorities and payers worldwide are increasingly recognising the importance of the patient's perspective at all stages of medicines development and regulatory decision making [1, 2]. Patient input involves patient-reported outcomes (PROs) as a quantitative source of evidence [3]. According to the Food and Drug Administration (FDA), a clinical outcome assessment (COA) is a measure that describes or reflects how a patient feels, functions, or survives. Types of COAs include PROs, observer-reported outcomes (ObsROs), clinician-reported outcomes (Clin-ROs) and Performance outcomes (PerfOs) measures [4].

Among them, PROs refer to a health or treatment outcome reported directly by the patient without the interpretation of a clinician or another person, according to a definition initially issued by the FDA in 2009 [5]. In practice, this is an "umbrella" term that covers various concepts such as subjectively perceived health state, unobservable symptoms (e.g., pain intensity), physical-, mental- and social- functioning, health-related quality of life (HRQoL) and other aspects of health from the patient's perspective. A PRO can be measured by self-report or by interview provided that the interviewer records only the patient's response. The instruments adopted to collect PROs in a standardised manner are called patient-reported outcomes measures (PROMs), which are often self-completed questionnaires, rating scales or single questions [6]. They can either be general in nature

Extended author information available on the last page of the article

Published online: 02 September 2023 \triangle Adis

Key Points for Decision Makers

Among the 497 EPARs related to medicines authorised between 2017 and 2022, almost half reported any use of PROs/PROMs, and this figure was not significantly different for the 19 medicines refused over the same period.

The use of PROMs, was more common for orphan drugs and in some therapeutic areas (e.g., diseases of the digestive system, diseases of the skin and subcutaneous tissue).

Patient relevance in evidence generation is key in the strategic vision launched by EMA and other regulators; harmonisation of PROMs and optimisation of PRO data collection would facilitate this goal.

or disease specific. The generic instruments consider broad aspects (e.g., general quality of life [QoL], emotional distress) that fit a variety of conditions and allow comparison among them, while disease-specific instruments address symptoms characterising a specific condition and their impact on the functioning and disease-specific QoL of a given patient population [7, 8].

The advantage of using PROs in clinical practice and research is that they provide a more holistic interpretation and a comprehensive assessment of the outcomes of the intervention delivered [9-11]. In clinical practice, patientreported outcomes allow to assess the severity of intangible symptoms (e.g., fatigue, depression, insomnia), to inform treatment strategies and track the effects of treatments over time, to guide follow-up visits and examination scheduling [6], to improve treatment adherence and patient empowerment [12]. In clinical research, the inclusion of PROs in data collection can provide valuable evidence of the risk-benefit profile of treatment from a patient perspective, inform drug approvals and clinical guidelines, and facilitate the interpretation of trial results by target patient populations [13]. Patient-reported outcomes-related endpoints are becoming common in clinical trials, as either primary outcomes or to complement primary outcomes (e.g., survival) [7], although the type and frequency of the instruments used vary greatly depending on the disease under consideration [14, 15]. For instance, 27 of clinical trials registered on clinicaltrial.gov between 2007 and 2013 were identified as using a PROM [16]. A more updated analysis on 480 published and 537 registered randomised cancer trials identified PRO measures in over 50 of published trials and up to 66 of registered protocols [17]. Of 55 registration trials used to support new oncology drugs approved by the FDA during 2014-2018, 41 (75%) included PRO assessments [18]. Indeed, adoption of PRO-related endpoints in clinical trials can in turn influence regulatory decisions. A review of new drug approvals between 2006 and 2015 by the FDA showed that approximately 20 of new drugs had labelling based on PROs [19, 20]. This proportion increases to 50% (47 of 94) from 2016 to 2020, for new molecular entities targeting diseases that traditionally rely on PRO assessments as primary or secondary endpoints for the evaluation of treatment benefit [21].

The European Medicine Agency (EMA) is the agency in charge of the scientific evaluation, supervision and monitoring of the safety of medicines for human and veterinary use in Europe. Through the centralised procedure, pharmaceutical companies can apply for marketing authorisation which, if positively recommended by EMA and granted by the European Commission, allows the product to be marketed throughout the European Union and the European Economic Area. The EMA publishes detailed information on medicines evaluated by the Committee for Medicinal Products for Human Use (CHMP) and the Committee for Medical Products for Veterinary Use (CVMP) as part of the centralised procedure through the European Public Assessment Reports (EPAR), in compliance with Article 13 (3) of the Regulation (EC) no. 726/2004. An EPAR is available for each medicine that has been granted or refused marketing authorisation. It is not a single document but a bulk of documents that describe in detail the assessments regarding individual medicines and the technical information on the product. The EPARs are freely accessible on the EMA website and consist of four sections (observations, authorisation details, product information and historical reports) [22].

The FDA and the EMA have historically used different evidentiary standards to assess PRO data [23]. Among 75 products approved by both agencies between 2006 and 2010, 35 (47%) had at least one EMA-granted PRO label claim compared with 14 (19%) by the FDA. Most FDA-grated claims focused on symptoms; however, EMA-granted claims were more likely to include higher order concepts, such as HRQoL, functioning or fatigue. The two agencies appear to agree on the exact type of labelling less than 12% of the time across approved products, indicating that differing levels of evidence are needed to facilitate positive reviews. Importantly, in all instances in which higher order claims were granted by the FDA, they were also granted by the EMA, but the opposite is not true. Of 64 indications for cancer medicines approved between 2012 and 2016 by the EMA and the FDA, 45 (70.3%) included PRO data in documents submitted to regulatory authorities. Nevertheless, none received PRO labelling from the FDA, whilst there were 21 indications (46.7%) with PRO-related language in EMA PRO labelling [24]. An updated analysis of all 70 indications of new oncology medicines authorised by EMA during 2017–2021 shows that 52 (74.3%) included PRO data for EMA review and 14

(20.0%) contained PRO-related language in the summaries of product characteristics [25].

In recent years, the FDA has developed a series of four methodological patient-focused drug development (PFDD) guidance documents intended to facilitate the collection of robust and meaningful patient and caregiver data that can better inform medical product development and regulatory decision making [26]. Guidance 4 addresses methodologies, standards, and technologies that may be used for the collection, capture, storage, and analysis of COA data and, particularly, patient perspective data (PROs), to better incorporate them into endpoints that are considered significantly robust for regulatory decision making and to determine clinically meaningful changes in these endpoints [27].

Over the last two decades, the EMA has acknowledged that the accurate measurement of the patient experience can complement existing measurements of safety and efficacy through progress in regulatory science related to PRO measurements. In 2005, the EMA published the "Reflection paper on the regulatory guidance for the use of health-related quality of life measures in the evaluation of medicinal products" to discuss the role that HROoL, a specific type of PRO, can have in the medicine evaluation process. Health-related quality of life is a multidimensional concept that can be defined as the patient's subjective perception of the impact of illness and related treatments on daily life and physical, psychological and social well-being. Whilst the HRQoL assessment is optional, the agency confirmed it could be useful to inform the interpretation of the observed effect on the primary endpoint (e.g., survival) in terms of consequences for daily life and social functioning [28]. In 2014, new guidance was issued on the measurement of PROs in clinical trials as an appendix to the guidelines for the evaluation of cancer medicines. The Agency pointed out the lack of informativeness of PROs included in confirmatory clinical trials, often due to limitations in the PROs measurement such as poorly defined objectives, poor validity, reliability or responsiveness of the tool, and missing data. Among the instruments validated in the oncology area, the Functional Assessment of Cancer Therapy (FACT) or the European Organisation for Research and Treatment of Cancer (EORTC) questionnaires, are generally relevant and suitable to measure the consequences of the tumour or adverse drug reactions for patient well-being, especially in the context of palliative care [29].

In 2020, the EMA launched a new strategy called "Regulatory Science Strategy to 2025", with the aim of promoting patient-centred drug development, also through systematic means to incorporate PROs and patient preferences into the risk-benefit evaluation of medicines [30]. The EMA expects the use of PROs as endpoints in clinical trials to increase over time, thanks to a growing uptake of digital health solutions and interest in precision medicine. The latest strategic approach in support of patient experience data in EU

medicines development and regulatory decision making endorsed by the agency may also encourage consideration of PROs in regulatory decisions; however, reviews of PRO labelling of medicines authorised by the EMA after 2016 are scarce [24]. While PROs represent only one type of COA, compared to ClinRO and PerfO, they have been overlooked for decades in drug regulatory decision making. Therefore, the purpose of this study is to assess PROs and PROMs consideration for medicines with any indication, either authorised or refused by EMA between 2017 and 2022.

2 Methods

The list of EPARs was downloaded from the EMA website on 5th January 2023 [31] and all medicines for human use authorised and refused between January 2017 and December 2022 were identified. Conversely, we excluded medicines for veterinary use, withdrawn medicines and medicines authorised or refused before 2017. For each compound, we analysed the corresponding EPARs focusing particularly on Public Assessment Reports within the Assessment History section. The presence of PROs and PROMs was identified by searching the documents using a list of keywords including: "functioning/functions", "health related quality of life", "HRQoL/HRQL", "index", "instrument", "patient-reported", "patient reported", "patient-reported outcomes", "patientreported outcome measures", "quality of life", "QoL", "questionnaire(s)", "scale", "symptom(s)", "subjective", "VAS", "wellbeing". We qualified each measure retrieved as a PRO/PROM if the type of COA was "PRO" or "composite" including PRO as reported in ePROVIDE database (https://eprovide.mapi-trust.org/).

An ad hoc template was created in Microsoft® Excel to systematically record the use of PROs and/or PROMs for each EPAR and other relevant information, and initially tested on a sample of 20 EPARs by two reviewers independently (MM, FM). This pilot test resulted in minor changes to the extraction form, mainly for recording multiple PROMs per EPAR. More specifically, we collected data on medicine characteristics, such as trade name, active substance, authorisation or refusal year, therapeutic macro-area and specific area (classified following the International Statistical Classification of Diseases and Related Health Problems 10th Revision (ICD-10) [32]), and whether the medicine was generic, biosimilar or orphan. We considered PRO-PROM dyads, meaning that for each specific PROM, we looked for the associated underlying PRO concept. We categorised the type of PRO endpoint (i.e., primary, secondary, exploratory or other) included in registration trials and the therapeutic area of corresponding PROM as reported in ePROVIDE database (https://eprovide.mapi-trust.org/). In some cases,

either the PRO or the PROM was missing; however, we concluded that the EPAR did not report any evidence on PROs/PROMs only if both were missing.

The abstracted data were analysed to describe the spread and characteristics of the PROs/PROMs used in the EPARs over time and across disease areas, and to investigate which characteristics of the medicine were associated with their consideration. The occurrence and type of PROs/PROMs were analysed through descriptive statistics (absolute frequency and percentage). The chi-2 test was applied to detect statistically significant differences between medicine groups in the use of PROs/PROMs and other variables of interest. In addition, a multivariate logistic regression model was performed to identify medicine characteristics associated with the use of PROs/PROMs. The analysis initially used the whole sample of EPARs to estimate whether the use of PROs/PROMs was related to a medicine's authorisation decision. Thereafter, we conducted the subsequent analyses on the sample of authorised medicines only. The level of statistical significance (p-value) in the analyses was set at 0.05; all statistical analyses were performed with the support of Stata 16 (StataCorp).

3 Results

3.1 Use of PROs/PROMs in EPARs

Of 1976 medicines evaluated by EMA between 2017 and 2022, we excluded veterinary medicines (n = 282), withdrawn medicines (n = 306), medicines authorised (n = 838) or refused (n = 34) before 2017. The remainder included 497 authorised and 19 refused medicines, with the remaining 516 medicines included in the final analyses (Fig. 1).

Fig. 1 Flow chart of the screening process of European Public Assessment Reports (EPARs)

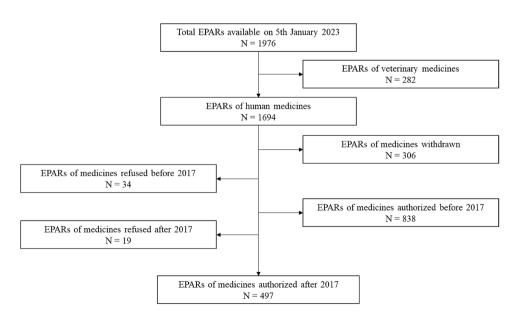
Overall, the use of PROs/PROMs was registered in 250 of the 516 EPARs selected (48.5%), with no statistically significant differences between authorised and refused medicines (48.3% vs 52.6%, p = 0.710).

By analysing the 497 EPARs related to the authorised medicines only, we identified statistically significant differences (p < 0.001) in the use of PROs/PROMs between generic (1.1%) and non-generic (59.2%) (Table 1). These findings were confirmed in the context of a multivariate logistic regression analysis (Table 2), where in addition we observed that biosimilar medicines were less likely (odds ratio [OR] < 1) and orphan medicines were more likely (OR >1) to show patient-reported evidence, although without highly statistically significant coefficients.

The use of PROs/PROMs went from 50.6% in 2017 to 47.9% in 2022 but did not show a clear pattern over the 6-year period considered (p=0.758). The exclusion of generics and biosimilars resulted in a higher frequency of PROs/PROMs in all years (Fig. 2) but still without significant inter-year differences (p=0.678). Table 3 illustrates that the use of PROs/PROMs varied across therapeutic areas, being very common in skin diseases (91.7%), respiratory system diseases (71.4%) and musculoskeletal system and connective tissue diseases (69.7%), whilst relatively uncommon in infectious diseases (15.2%) and cardiovascular diseases (21.4%).

3.2 Characteristics of PROs and PROMs

A total of 816 dyads of PROs/PROMs were identified from the analysis of 497 EPARs of authorised medicines; for each, we reported the concept measured by the collected PRO and the type of PROM used (i.e., generic or specific). As shown in Fig. 3, the most frequently covered concept by



the identified PROs was QoL/HRQoL in general (n = 265, 32.5%), followed by disease-specific QoL/HRQoL (n = 47, 5.8%) and pain (n = 41, 5.0%). In 229 EPARs (28.1%) the PRO concept was not specified, and the report only cited the instrument considered (i.e., the PROM).

Among the 240 EPARs reporting the use of PROs/PROMs, over half 128 (53.3%), indicated PROs as secondary endpoints in pivotal trials, and 45 (18.8%) as exploratory. In 25 EPARs (10.4%), PROs were a mix of primary and secondary endpoints (Fig. 4).

Table 4 shows the most frequently reported PROMs in EPARs. Of the 816 total PROMs identified (including repeated measures), 227 (27.8%) targeted general population, 55 (6.7%) were generic for neoplasm, 516 (63.2%) were disease-specific and the remaining 18 (2.2%) were

Table 1 Inclusion of PROs/PROMs according to medicines' characteristics

	Any use of PROs/ PROMs		<i>p</i> -value	
	Yes	No		
Total authorised medicines	240 (48.3%)	257 (51.7%)		
Generic	1 (1.1%)	92 (98.9%)	< 0.001	
No generic	239 (59.2%)	165 (40.8%)		
Biosimilar	22 (41.5%)	31 (58.5%)	0.296	
No biosimilar	218 (49.1%)	226 (50.9%)		
Orphan	65 (67.1%)	32 (32.9%)	< 0.001	
No orphan	175 (43.8%)	225 (56.2%)		

PROs patient-reported outcomes, PROMs patient-reported outcome measures

not specified. The most frequently used instruments were EQ-5D (n=90, 11.0%), followed by SF-36/SF-12 (n=48, 5.9%) and EORTC QLQ-C30 (n=46, 5.6%). Of these 816, 74 (9.0%) were composite COAs (e.g., PRO, ClinRO and biomarker). By excluding repeated measures (and not specified), we identified 304 unique PROMs, of which 25 (8.2%) were generic, 8 (2.6%) generic for neoplasm and 271 (89.1%) disease-specific. Of these 304, 17 (5.6%) were composite COAs. The mean number of PROMs per EPAR was 1.6 (range 0–14), and 3.4 (range 1–14) when considering only those with PROs/PROMs.

4 Discussion

This work aimed to investigate the use of PROs/PROMs in the context of medicine authorisation at the European level, through a review of the EPARs published by EMA. No significant differences were detected in the use of patient-reported evidence between authorised (n = 497) and non-authorised medicines (n = 19) in the period 2017–2022. Of the 497 EPARs concerning the medicines authorised only, almost half (240, 48.3%) had at least one PRO and/or PROM reported. This proportion increases to 61.8% when generics and biosimilars were excluded. Since generics and biosimilars undergo different abbreviated procedures for marketing authorisation, only one generic medicine (of 93) reported the use of PROs/PROMs.

In total, 816 PROs/PROMs dyads were identified, although in 28.1% of cases the PRO was not specified. The presence of PROs/PROMs was more common in some therapeutic areas (e.g., skin) than in others (e.g., infectious

Table 2 Multivariate logistic regression of drug's characteristics on the use of PROs/PROMs

PROs/PROMs	OR	SE	t-value	p-value	[95% C	I]	Sig.
Generic	0.01	0.01	- 4.88	0.000	0.00	0.05	***
Biosimilar	0.46	0.14	-2.47	0.013	0.25	0.85	**
Orphan	1.41	0.36	1.35	0.177	0.86	2.33	
2017	1.00	_	_	_	_	_	
2018	0.79	0.28	-0.68	0.496	0.39	1.57	
2019	0.81	0.33	-0.52	0.600	0.36	1.80	
2020	0.52	0.19	-1.83	0.067	0.26	1.05	*
2021	0.88	0.32	-0.36	0.722	0.44	1.78	
2022	0.74	0.26	-0.86	0.387	0.37	1.47	
Constant	1.94	0.53	2.42	0.016	1.133	3.31	***
Mean dependent var		0.483		SD dependent var		0.500	
Pseudo r-squared		0.209		Number of obs.		497	
Chi-squared		144.192		$Prob > chi^2$		0.000	
Akaike crit. (AIC)		562.215		Bayesian crit. (BIC)		600.092	

CI confidence interval, OR odds ratio, PROs patient-reported outcomes, PROMs patient-reported outcome measures, SE standard error, SD standard deviation, sig. significance

^{***} p < 0.01, ** p < 0.05, *p < 0.1

Fig. 2 Trend in the use of PROs/PROMs over time. *PROs* patient-reported outcomes, *PROMs* patient-reported outcome measures

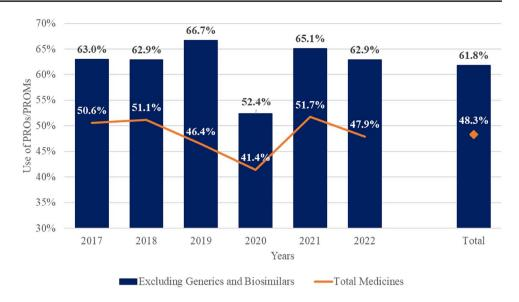


Table 3 Use of PROs/PROMs in EPARs by therapeutic area

Macro therapeutic area (ICD-10)	Any use of PROs/ PROMs		
	No	Yes	Total
Neoplasms (C00-D48)	58 (45.7%)	69 (54.3%)	127 (25.6%)
Certain infectious and parasitic diseases (A00-B99)		12 (15.2%)	79 (15.9%)
Endocrine, nutritional and metabolic diseases (E00-E90)	44 (60.3%)	29 (39.7%)	73 (14.7%)
Diseases of the blood and blood-forming organs and certain disorders involving the immune mechanism (D50-D89)		23 (53.5%)	43 (8.7%)
Diseases of the nervous system (G00-G99)	18 (42.9%)	24 (57.1%)	42 (8.5%)
Diseases of the musculoskeletal system and connective tissue (M00-M99)	10 (30.3%)	23 (69.7%)	33 (6.4%)
Diseases of the respiratory system (J00-J99)	6 (28.6%)	15 (71.4%)	21 (4.2%)
Diseases of the circulatory system (I00-I99)		3 (21.4%)	14 (2.8%)
Diseases of the skin and subcutaneous tissue (L00-L99)		11 (91.7%)	12 (2.4%)
Diseases of the eye and adnexa (H00-H59)	5 (45.5%)	6 (54.5%)	11 (2.2%)
Mental and behavioural disorders (F00-F99)	6 (54.5%)	5 (45.5%)	11 (2.2%)
Diseases of the genitourinary system (N00-N99)	3 (33.3%)	6 (66.7%)	9 (1.8%)
Other	5 (55.6%)	4 (44.4%)	9 (1.8%)
Diseases of the digestive system (K00-K93)	0 (0.0%)	3 (100.0%)	3 (0.6%)
Injury, poisoning and certain other consequences of external causes (S00-T98)		1 (25.0%)	4 (0.8%)
Symptoms, signs and abnormal clinical and laboratory findings, not elsewhere classified (R00-R99)		3 (100.0%)	3 (0.6%)
Congenital malformations, deformations and chromosomal abnormalities (Q00-Q99)		3 (100.0%)	3 (0.6%)
Total		240 (48.3%)	497 (100.0%)

EPARs European Public Assessment Reports, PROs patient-reported outcomes, PROMs patient-reported outcome measures

diseases). In this regard, a recent review of PRO-labelling of new molecular entities approved by FDA 2016–2020, introduced the distinction between PRO-dependent and non-PRO-dependent diseases, the latter including diseases that traditionally rely on survival, biomarkers, or clinical outcome assessments other than PRO for the

evaluation of treatment benefit [21]. Our results support this distinction, with the notable exception of neoplasms (i.e., non-PRO-dependent diseases according to Gnanasakthy et al [21]) where more than half (51%) of the EPARs (2017–2021) reported any use of PROMs, and up to 79%

Fig. 3 Underlying PRO concepts across the 816 dyads of PROs/PROMs identified. *PROs* patient-reported outcomes, *PROMs* patient-reported outcome measures

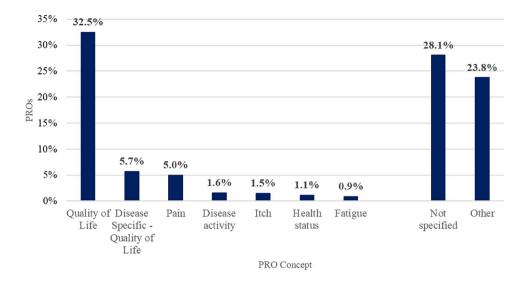
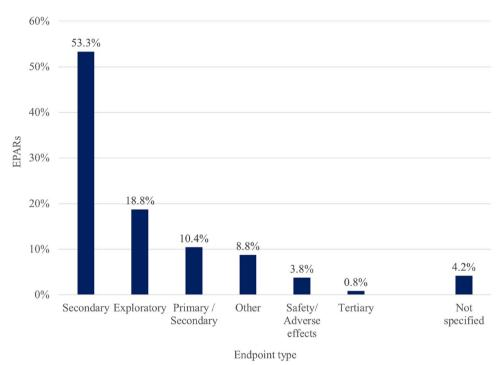


Fig. 4 Type of PRO endpoints in EPARs reporting any use of PROs/PROMs (n = 240). EPARs European Public Assessment Reports, PROs patient-reported outcomes, PROMs patient-reported outcome measures



when excluding generics and biosimilars [33]. Indeed, other authors considered PROs as an essential component of oncology drug development and regulatory review [34].

Our analysis revealed that orphan status was significantly associated with consideration of PROs/PROMs in EPARs (67.1% vs 43.8%). In a previous study focusing on labels for orphan drugs approved by the FDA between 2002 and 2017 [35], only 8.3% had PRO-based labelling, a frequency that is even lower than that reported for approvals in disease areas not traditionally relying on PROs for evaluation

of treatment benefit. However, the two regulatory agencies are known to rely on different evidentiary standards to assess PRO data [24, 36].

In over two-thirds of EPARs, PROs consideration referred to underlying secondary or exploratory endpoints in clinical trials, in line with EMA recommendations about classification of PRO data in the clinical trial outcome hierarchy and other literature in the field [28, 29]. Whilst recommending the inclusion of symptoms and the evaluation of HRQoL in clinical trials and recognising the added value of PROs to

Table 4 Frequency and therapeutic area of different PROMs considered in EPARs

PROMs	N.	%	Therapeutic area
EQ-5D	90	11.0%	Generic
SF-12 / SF-36	48	5.9%	Generic
EORTC QLQ-C30	46	5.6%	Generic for neoplasm
ACR 20/50/70	24	2.9%	Arthritis rheumatoid
PGIC	16	2.0%	Generic/Generic for mental disorders
PedsQL	16	2.0%	Generic pediatric
DAS 28	15	1.8%	Arthritis rheumatoid
DLQI	13	1.6%	Generic for skin and connective tissue diseases
HAQ / HAQ-DI	13	1.6%	Generic/Generic for musculoskeletal diseases
FACIT-F	11	1.4%	Chronic diseases/Generic for neoplasm
EORTC QLQ-LC13	10	1.2%	Lung neoplasm
Not specified	18	2.2%	
Other	496	60.8%	
Total	816	100.0%	

ACR 20/50/70 American College of Rheumatology, DAS28 Disease Activity Score Calculator for Rheumatoid Arthritis, DLQI Dermatology Life Quality Index, EORTC QLQ-C30 European Organisation for Research and Treatment of Cancer Quality of Life questionnaire Core30, EORTC QLQ-LC13 European Organization for Research and Treatment of Cancer Quality of Life questionnaire Lung Cancer13, EPARs European Public Assessment Reports, EQ-5D EuroQoL-5 Dimension, FACIT-(F) The Functional Assessment of Chronic Illness Therapy – (Fatigue), HAQ-(DI) Health Assessment Questionnaire (Disability Index), PedsQoL Pediatric Quality of Life Inventory, PGIC Patient's Global Impression of Change, PROMs patient-reported outcome measures, SF-36/16 Short Form Health Survey

integrate efficacy and safety data normally, EMA considered the measurement of PROs as optional and advisable provided that these results are significant and that their measurement does not cause discomfort for the patient. However, PRO- and PROM-related considerations sometimes lack details or generally refer to other/health outcomes endpoints in clinical trials. The concept most frequently captured by PROs was QoL/HRQoL in general; in a few cases the EPAR reported more specific measures such as tumour symptoms, fatigue and disease activity. That EMA is more likely than other agencies to accept the broad multidimensional concept of HRQoL to assess PRO data in oncology submission has been previously reported [24].

Among the PROMs considered, about one-fourth were generic and the remainder disease-specific. The three most commonly adopted questionnaires were EQ-5D, SF-36 and EORTC QLQ-C30. The first two are widely used generic HRQoL instruments, which are applicable to different populations (including healthy individuals), while the third is a cancer-specific questionnaire. Among the generic PROMs, the third most used instrument, after the EQ-5D and the SF-36/SF-12, was the PedsQL, which is a questionnaire for measuring QoL in children and adolescents. In total, 304 single PROMs were identified in the review of the EPARs, indicating a high heterogeneity of the measures

used for regulatory purposes, which limits the comparability of PRO results even within the same condition. Let us take the example of atopic dermatitis, of two EPARs in this indication, both considering patient-reported evidence, 22 PROMs were assessed in total, or 18 excluding repeated instruments, meaning that only three PROMs were assessed in both EPARs.

The study results showed that, despite EMA having discussed and recommended the use of PROs/PROMs for medicine evaluation since 2005, the consideration of patient-reported evidence is still limited for the purposes of marketing authorisation for medicines at the European level, with less than half of the EPARs reporting any PROs/PROMs data in the last six years. The same conclusions were drawn in recent analyses focusing on cancer medicines authorised by EMA, where authors pointed out that PRO implementation remains challenging, despite growing recognition of their added value [37, 38]. Moreover, the EQ-5D, which is the instrument most frequently retrieved in our analysis, might have been included in some clinical trials only for assessing drug's value-formoney and guiding subsequent reimbursement decisions. Therefore, the actual consideration of PROs/PROMs to support medicine authorisation is likely to be lower than that reported in this study.

Our study has limitations. First, we relied on published documentation included in the EPAR package for each medicine, without back-tracing inclusion of PROMs in clinical trials supporting each marketing authorisation submission, or assessing the quality of these data. Second, we did not consider effect sizes or their interpretation according to minimal clinically important differences or published value frameworks, such as the American Society of Clinical Oncology Value Framework or the European Society of Medical Oncology Magnitude of Clinical Benefit Scale [39]. Third, we focussed only on PROs disregarding the other type of COAs, which could be the subject of future research.

In March 2020, EMA launched its strategy for 2025 with the purpose, among others, of enhancing the use of patient-reported data to support decision-making through a variety of actions, from guidelines development on patient data collection to patient-engagement methodology and coordination on PROs and HRQoL use [30]. Similarly, PFDD guidance documents recently issued by the FDA are a key reference to guide the stakeholder community on how to collect, analyse and submit patient experience data, and other relevant information from patients and caregivers, in clinical research and drug approval process, both in the USA and at global level [26]. Future research should continue to monitor the use of patient-experience data in the EU (and extra-EU) medicine development and regulatory decision-making, with the ultimate objective to overcome the challenges that have for many years hampered a thorough inclusion of PROs in the benefit-risk assessments of new molecular entities. For example, a simplification of the available questionnaires, with the inclusion of a few targeted items on the patient-reported concepts to be measured, could facilitate the use of PROMs in clinical trials by reducing patients' time and burden of compilation. Moreover, the increasing availability of sophisticated health care technologies and doctor-patient communication tools (e.g., apps, sensors, wearable devices) can foster the collection of PRO data that, indeed, are now called electronic PROs (ePROs).

5 Conclusion

Despite a growing interest in patient-reported data in the generation of scientific evidence to support medicine development, the actual role of PROs and related measures is still uncertain and heterogeneous. The strategic vision to strengthen patient relevance in evidence generation, launched by EMA in 2020, requires the promotion of the measurement of PROs in the evaluation of medicines for the purposes of marketing authorisation. This work revealed the need for improving the selection of PROs and their measures for consideration in regulatory decision making, and for developing a consensus on the most suitable instruments for measuring outcomes in each therapeutic area.

Declarations

Author Contributions OC conceived the work and developed a protocol for this study. MM and FM reviewed the documents and performed the analyses. All authors interpreted the results. MM and OC wrote the first draft of the manuscript. All authors commented on previous versions and approved the final manuscript. We acknowledge the support of Mr Cesare Borroni in the early phase of this research study.

Data Availability The datasets generated and/or analysed during the current study are available from the corresponding author on reasonable request.

Funding Open access funding provided by Università Commerciale Luigi Bocconi within the CRUI-CARE Agreement. This research was funded through an unconditional grant to CERGAS SDA Bocconi by Roche S.p.A. This work was funded by Roche Italia (Grant no. PRO4ALL).

Conflict of Interest MM, FM, and OC have no conflict of interest. SA is employed at Roche S.p.A.

Ethics Approval Not required.

Consent to Participate Not required.

Consent for Publication (from patients/participants) Not required.

Code Availability Not applicable.

Open Access This article is licensed under a Creative Commons Attribution-NonCommercial 4.0 International License, which permits any non-commercial use, sharing, adaptation, distribution and reproduction in any medium or format, as long as you give appropriate credit to the original author(s) and the source, provide a link to the Creative Commons licence, and indicate if changes were made. The images or other third party material in this article are included in the article's Creative Commons licence, unless indicated otherwise in a credit line to the material. If material is not included in the article's Creative Commons licence and your intended use is not permitted by statutory regulation or exceeds the permitted use, you will need to obtain permission directly from the copyright holder. To view a copy of this licence, visit https://creativecommons.org/licenses/by-nc/4.0/.

References

- Minvielle E, Fierobe A, Fourcade A, Ferrua M, di Palma M, Scotté F, Mir O. The use of patient-reported outcome and experience measures for health policy purposes: a scoping review in oncology. Health Policy. 2023;129:104702. https://doi.org/10. 1016/j.healthpol.2022.12.010.
- Kluetz PG, O'Connor DJ, Soltys K. Incorporating the patient experience into regulatory decision making in the USA, Europe, and Canada. Lancet Oncol. 2018;19(5):e267–74.
- European Medicines Agency (EMA). Patient experience data in EU medicines development and regulatory decision making. https://www.ema.europa.eu/en/events/multi-stakeholder-works hop-patient-experience-data-medicines-development-regul atory-decision-making. Accessed 7 Nov 2022.
- Food and Drug Administration (FDA). Clinical Outcome Assessment (COA): Frequently Asked Questions. https://www. fda.gov/about-fda/clinical-outcome-assessment-coa-frequently-asked-questions. Accessed 14 June 2023.
- Food and Drug Administration (FDA). Guidance Document. Patient-Reported Outcome Measures: Use in Medical Product Development to Support Labeling Claims. Guidance for Industry. December 2009. https://www.fda.gov/regulatory-information/search-fda-guidance-documents/patient-reported-outcome-measures-use-medical-product-development-support-labeling-claims. Accessed 7 Nove 2022.
- Ciani O, Federici CB. Value lies in the eye of the patients: the why, what, and how of patient-reported outcomes measures. Clin Ther. 2020;42(1):25–33.
- Weldring T, Smith SM. Patient-Reported Outcomes (PROs) and Patient-Reported Outcome Measures (PROMs). Health Serv Insights. 2013;6:61–8.
- de Boer AG, Spruijt RJ, Sprangers MA, de Haes JC. Disease-Specific Quality of Life: is it one construct? Qual Life Res. 1998;7(2):135–42.
- Lavallee DC, Chenok KE, Love RM, Petersen C, Holve E, Segal CD, Franklin PD. Incorporating patient-reported outcomes into health care to engage patients and enhance care. Health Aff (Millwood). 2016;35(4):575–82.
- Calvert M, Kyte D, Price G, Valderas JM, Hjollund NH. Maximising the impact of patient reported outcome assessment for patients and society. BMJ. 2019;364: k5267.
- Schlesinger M, Grob R, Shaller D. using patient reported information to improve clinical practice. health Serv Res. 2015;50(suppl 2):2116–54.
- Acuña Mora M, Sparud-Lundin C, Fernlund E, Fadl S, Kalliopi K, Rydberg A, Burström A, Hanseus K, Moons P, Bratt E-L. The longitudinal association between patient empowerment and patient-reported outcomes: what is the direction of effect? PLoS ONE. 2022;17(11): e0277267.
- 13. Calvert MJ, Cruz Rivera S, Retzer A, Hughes SE, Campbell L, Molony-Oates B, Lee Aiyegbusi OL, Stover AM, Wilson R, McMullan C, Anderson NE, Turner GM, Davies EH, Verdi R, Velikova G, Kamudoni P, Muslim S, Gheorghe A, O'Connor D, Liu X, Wu AW, Denniston AK. Patient reported outcome assessment must be inclusive and equitable. Nat Med. 2022;28:1120-4.
- Weinfurt KP, Reeve BB. Patient-reported outcome measures in clinical research. JAMA. 2022;328(5):472–3.
- Retzer A, Aiyegbusi OL, Rowe A, Newsome PN, Douglas-Pugh J, Khan S, Mittal S, Wilson R, O'Connor D, Campbell L, Mitchell SA, Calvert M. The value of patient-reported outcomes in earlyphase clinical trials. Nat Med. 2022;28(1):18–20.

- Vodicka E, Kim K, Devine EB, Gnanasakthy A, Scoggins JF, Patrick DL. Inclusion of patient-reported outcome measures in registered clinical trials: Evidence from ClinicalTrials.gov (2007-2013). Contemp Clin Trials. 2015;43:1–9.
- Giesinger JM, Efficace F, Aaronson N, Calvert M, Kyte D, Cottone F, Cella D, Gamber E-M. Past and current practice of patientreported outcome measurement in randomized cancer clinical trials: a systematic review. Value Health. 2021;24(4):585–91.
- Gnanasakthy A, Russo J, Gnanasakthy K, Harris N, Castro C. A Review of patient-reported outcome assessments in registration trials of FDA-approved new oncology drugs (2014–2018). Contemp Clin Trials. 2022;120: 106860.
- Gnanasakthy A, Mordin M, Clark M, DeMuro C, Fehnel S, Copley-Merriman C. A review of patient-reported outcome labels in the United States: 2006 to 2010. Value Health. 2012;15(3):437-42.
- Gnanasakthy A, Mordin M, Evans E, Doward L, DeMuro C. A review of patient-reported outcome labeling in the United States (2011–2015). Value Health. 2017;20(3):420–9.
- Gnanasakthy A, Norcross L, DeMuro RC, Carson RT. A Review of patient-reported outcome labeling of FDA-approved new drugs (2016–2020): counts, categories, and comprehensibility. Value Health. 2022;25(4):647–55.
- European Medicines Agency (EMA). European European public assessment reports: background and context. https://www.ema.europa.eu/en/medicines/what-we-publish-when/european-public-assessment-reports-background-context. Accessed 7 Nov 2022.
- 23. DeMuro C, Clark M, Doward L, Evans E, Mordin M, Gnanasakthy A. Assessment of PRO label claims granted by the FDA as compared to the EMA (2006–2010). Value Health. 2013;16(8):1150–5.
- Gnanasakthy A, Barrett A, Evans E, D'Alessio D, Romano CD. A review of patient-reported outcomes labeling for oncology drugs approved by the FDA and the EMA (2012–2016). Value Health. 2019;22(2):203–9.
- Gnanasakthy A, Levy C, Norcross L, Doward L, Winnette R. A Review of labeling based on patient-reported outcome endpoints for new oncology drugs approved by the European Medicines Agency (2017–2021). Value Health. 2023;26(6):893–901.
- 26. Food and Drug Administration (FDA). FDA Patient-Focused Drug Development Guidance Series for Enhancing the Incorporation of the Patient's Voice in Medical Product Development and Regulatory Decision Making. https://www.fda.gov/drugs/development-approval-process-drugs/fda-patient-focused-drug-development-guidance-series-enhancing-incorporation-patients-voice-medical. Accessed 14 June 2023.
- 27. Food and Drug Administration (FDA). Patient-Focused Drug Development: Incorporating Clinical Outcome Assessments into Endpoints for Regulatory Decision-Making. Guidance Document. April 2023. https://www.fda.gov/regulatory-information/search-fda-guidance-documents/patient-focused-drug-development-incor porating-clinical-outcome-assessments-endpoints-regulatory. Accessed 14 June 2023.
- European Medicines Agency (EMA). Reflection paper on the regulatory guidance for the use of health-related quality of life (HRQL) measures in the evaluation of medicinal products (2005). https://www.ema.europa.eu/en/documents/scientific-guideline/ reflection-paper-regulatory-guidance-use-health-related-qualitylife-hrql-measures-evaluation_en.pdf. Accessed 7 Nov 2022.
- 29. European Medicines Agency (EMA). Reflection Paper on the use of patient reported outcome (PRO) measures in oncology

- studies (2014). https://www.ema.europa.eu/en/documents/scien tific-guideline/draft-reflection-paper-use-patient-reported-outco me-pro-measures-oncology-studies_en.pdf. Accessed 7 Nov 2022.
- European Medicines Agency (EMA). EMA Regulatory Science to 2025. Strategic Reflection. (2020). https://www.ema.europa.eu/en/ documents/regulatory-procedural-guideline/ema-regulatory-scien ce-2025-strategic-reflection_en.pdf. Accessed 7 Nov 2022.
- European Medicines Agency (EMA) Medicines. https://www.ema. europa.eu/en/medicines/downloadmedicine-data#european-pub-lic-assessment-reports-(epar)-section. Accessed 5 Jan 2023.
- World Health Organization (WHO). International Statistical Classification of Diseases and Related Health Problems 10th Revision. https://icd.who.int/browse10/2010/en. Accessed 18 Jan 2023.
- 33. Ciani O, Meregaglia M, De Lorenzo F, Perrone F, Pinto C. Patient-Reported outcome measures in oncology drugs approved by the European Medicines Agency, 2017–2021. JAMA Netw Open. 2023;6(1): e2251564.
- Basch E. Patient-reported outcomes: an essential component of oncology drug development and regulatory review. Lancet Oncol. 2018;19(5):595–7.
- 35. Hong YD, Villalonga-Olives E, Perfetto EM. Patient-Reported outcomes in orphan drug labels approved by the US Food and Drug Administration. Value Health. 2019;22(8):925–30.

- Hao Y. Patient-reported outcomes in support of oncology product labeling claims: regulatory context and challenges. Expert Rev Pharmacoecon Outcomes Res. 2010;10(4):407–20.
- Teixeira MM, Borges FC, Ferreira PS, Rocha J, Sepodes B, Torre C. A review of patient-reported outcomes used for regulatory approval of oncology medicinal products in the European Union between 2017 and 2020. Front Med (Lausanne). 2022;9: 968272.
- Cella D, Chen CI, Quek RGW, Uribarren A, Reaney M, Mastey V, Collyar D, Chassany O. Patient-reported outcomes labeling for oncology drugs: Multidisciplinary perspectives on current status and future directions. Front Pharmacol. 2022;13:1031992.
- 39. Arciero V, Delos Santos S, Koshy L, Rahmadian A, Saluja R, Everest L, Parmar A, Chan KKW. Assessment of food and drug administration- and european medicines agency-approved systemic oncology therapies and clinically meaningful improvements in quality of life: a systematic review. JAMA Netw Open. 2021;4(2): e2033004.

Authors and Affiliations

Michela Meregaglia 10 · Francesco Malandrini · Stefania Angelini · Oriana Ciani 10

- ☐ Oriana Ciani oriana.ciani@unibocconi.it
- Centro di Ricerche sulla Gestione dell'Assistenza Sanitaria e Sociale (CERGAS), SDA Bocconi School of Management, Via Sarfatti 10, 20141 Milan, Italy
- ² Roche S.p.A., Monza, Italy